Aluminum Extrusion Types and Parts Selection

Aluminum Extrusion Tolerance Data

Aluminum Extrusion Types and Characteristics

	HFS Series	HFSL Series	EFS Series	NFS (NEFS, NFSL) Series	GFS Series	SLF Series	
Photo	oto Diagram					-	
Material	A6N01SS-T5	A6N01SS-T5	A6N01SS-T5	A6063S-T5	A6061SS-T6 Equivalent	A6063SS-T5	
Features	Standard cross section shape.	Lightweight and economical extrusions. Suitable for use when light weight and economical price are given priority over strength.	Have rigidity equivalent to HFS Series yet lighter and more economical.	Material change to A6063S-T5 led to significant price reduction. The Cross Section Shape and Cross Sectional Moment of Inertia are the same as those of HFS, HFSL and EFS Series. Stress and tensile strength decrease due to material change. The color may vary slightly.*	These thick extrusions offer high rigidity and are suitable for use in high load.	Has 4 slotless flat enclosures. Excels in sanitary control since dust is not collected in slots. Various accessories for aluminum extrusions can be utilized by combining with Slot Type (SLFT6-4040, etc.)	
Surface Treatment	Clear Anodize (HFS) Black Anodize (HFSB) Clear Coating (CAF) Baked Paint (Yellow) (HFSY)	Clear Anodize Black Anodize	Clear Anodize (EFS) Black Anodize (EFSB)	Clear Anodize Black Anodize	Clear Anodize	Clear Anodize	
Representative Product	HFS8-4040	HFSL8-4040	EFS8-4040	NFS5-2020 (Different Material of HFS5-2020) NEFS8-4040 (Different Material of EFS8-4040) NFSL6-3030 (Different Material of HFSL6-3030)	GFS8-100100	SLF6-4040 (No Slot Type) SLFC6-4040 (1 Slot Type)	

The structure of the st

■ Aluminum Extrusions Connection Method

Connection Method	Bracket Connection Blind Joint Connection		Blind Brackets Connection	Screw Connection	SLF Series Connection	
Connection Examples						
Features	The standard and economical connection method. Cover plates can be mounted by adding taps on the brackets.	A connection method that produces clean corners. Suitable for sections where equipment is loaded and unloaded or doors are to be mounted. Note that alterations are required to the extrusions, and available for limited extrusion models only. For applicable extrusions, see each product page.	Brackets are hidden inside of slots producing clean corners. Alterations are not required. However, allowable load is smaller than that of bracket connections.	Connections only with screws can be achieved by applying tapping and counterbore alterations on the extrusions.	Connection with dedicated joints Sorew Connection See "Features of SLF Series" for details. P.725	
Representative Product	HBLFSN6, HBLTS6, etc.	HCJ6, HMJ6, etc.	HBLBS6, HABLBS6, etc.	-	-	

Selection of Related Parts

Numbers of applicable related parts are decided at the time of selecting aluminum extrusions. When selecting related parts, see No. as reference.

(Ex.) When assembling with HFS6-3030 aluminum extrusions of 6 series

1	Brackets -	Blind Br	rackets —	Nut
	HBLFSN <u>6</u> HBLTS <u>6</u> or Others		oint LBS <u>6</u> J <u>6</u> or Others	HNTT <u>6</u> -Tapped Hole Dia. HNTAT <u>6</u> -Tapped Hole Dia. or Others
	Extrusion End Caps and Covers	Casters and Leveling Mounts	Door Parts—	Other Accessories
	HFC <u>6</u> -3030-Color HSCA <u>6</u> -Color or Others	HAJPS <u>6</u> HCFT <u>6</u> -60 or Others	HHPSN <u>6</u> HMGN <u>6</u> or Others	HFCC <u>6</u> LCSA <u>6</u> -Shaft Hole Dia. or Others

• Many products can be used for both 8 series and 8-45 series.

Pre-Assembly Insertion Nut HNTT8-8

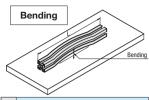
→ It can be used with 8 series.

It can be used with $\frac{-}{8-45}$ series.

Aluminum Extrusion JIS Standards

• Bend Tolerance (Special Grade)

Diameter of Circumscribed Circle mm	Minimum Thickness mm	Per Arbitrary Section of 300mm Length	per Full Length (L) mm	
38 or less	2.4 or less	1.3 or less	1.3 x L/300 or Less	
So or less	Over 2.4	0.3 or less	0.3 x L/300 or Less	
Over 38 to 300 or less	-	0.3 or less	$0.3 \times \frac{L}{300}$ or Less	
Over 300	-	0.5 or less	$0.5 \times \frac{L}{300}$ or Less	

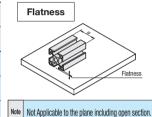


Unit: mm

· Given values are for extrusions placed on flat surfaces with minimized bends by own weight When the overall length is not an integral multiple of 300mm, determine the tolerance by rounding up the remainder length to

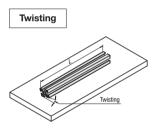
•	FI	atr	ess	Tol	lera	nce
---	----	-----	-----	-----	------	-----

• Flatness Tolerance Unit: mr						
Shape Type	General Shape	Hollow	Hollow Shape			
Minimum Thickness of Measurement Point Width	-	4.7mm or Less	Over 4.7mm			
25mm or Less	0.10 or less	0.15 or less	0.10 or less			
Over 25mm	0.004xW or Less	0.006xW or Less	0.004xW or Less			
Per Arbitrary Section of 25mm Width	0.10 or less	0.15 or less	0.10 or less			



 Twist Toleranc 	ıce
------------------------------------	-----

• Twist Tolerance		Unit: degree		
Diameter of Circumscribed Circle	Length			
mm	Per Arbitrary Section of 300mm Length	per Full Length (L) mm		
38 or less	1 or less	1 x $\frac{L}{300}$ or Less; However, Max. Value is 7		
Over 38 to 76 or less	1/2 or less	$\frac{1}{2}$ x $\frac{L}{300}$ or Less; However, Max. Value 5		
Over 76	1/4 or less	$\frac{1}{4}$ x $\frac{L}{300}$ or Less; However, Max. Value 3		



■ Reference: Tolerance of Outer Dimension (JIS)

A Dimension ±0.41

±0.54

±0.86

±0.54

±0.86

±0.60



HFS5-2020

HFS5-4040

HFS6-3030

HFS6-6060

HFS8-4040

HFS8-8080

HFS8-4545

HFS8-9090

ι,	В
А	Rectangle
-	

Unit: n						
uter Dimension Tolerance (JIS)	A Dimension	B Dimension				
HFS5-2040	±0.41	±0.54				
HFS6-3060	±0.54					
HFS8-4080	±0.54	±0.86				
HFS8-4590	±0.60					

^{*}MISUMI Aluminum Extrusions are within JIS dimension tolerance above.

±0.86 ■ Mechanical Properties of Aluminum Extrusions

Medianida i reperted of Ataninian Extradione							
	JIS Standard (Reference)	JIS Standard (Reference)	Actual Measurement	JIS Standard (Reference)			
Series	HFS Series	GFS Series		NFS Series			
Material (JIS Symbol)	A6N01SS-T5	A6061SS-T6 Equivalent		A6063S-T5			
Tensile Strength (N/mm²)	245 or more	265 or more 278		155 or more			
Proof Stress (N/mm²)	205 or more	245 or more 247		110 or more			
Longitudinal Elastic Modulus (N/mm²)	69972	699	69972				
Brinell Hardness (HB)	88	88		88			
Surface Treatment	Anodize 9µm or more	Anodize 9µ	Anodize 9µm or more				

2 -513 2 -514

[·] Various related parts can be installed to the aluminum extrusion structure according to the usage.

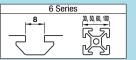
Indonesia, and/or India offices.

Nuts for Aluminum Extrusions - Bulk Packages

Note that, for some of the types shown here, order might be unable to be received by the MISUMI Malaysia,

For 6 Series (Slot Width 8mm)

Part Number - M



Nuts for Aluminum Extrusions - Overview

For 6 Series (Slot Width 8mm)

MISUMI offers variety of Pre-Assembly or Post-Assembly Insertion Nuts for Aluminum Extrusions. Select an applicable type specific to your application.

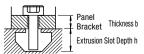
Pre-Assembly Insertion: Insert from the slot ends before assembly.

Large width causes less plays in the slots,
making screw tightening easy.

Post-Assembly: Mountable from slots after assembly.

ation.

				Pre-Assembly			Post-As		ssembly	
Туре	Photo	Features		erial		Page		Material		ge
			Steel	Stainless Steel	Single Item	Package	Steel	Stainless Steel	Single Item	Package
Standard		Most standard and economical products. Can be connected temporarily in combination with optional stoppers.	0	0	P.619	P.618	0	0	P.622	P.618
Temporary Holding (Ball Spring)	60 m	Can be moved in the extrusions smoothly. Temporary holding is repeatedly possible.	0	0	P.620	P.618	0	0	P.623	P.618
Temporary Holding (Leaf Spring)		Secure temporary holding with springs on both sides.	-	-	•	-	0	0	P.623	P.624
Temporary Holding (Resin Stopper)		Resin stopper on outer circumference prevents aluminum extrusions from being scratched when mounting temporarily.	0	0	P.620	-	-	-	-	-
Post-Assembly Rotational		Insert the nut into the exrusion and turn it in the slot. Large nut width prevents plays.	-	-	-	-	0	0	P.622	-
With Lock		Included set screw enables nut fixing. Convenient where panes and covers are removed frequently.	0	-	P.621	-	0	0	P.624	-
Thread Locking Adhesive Type		Reduces loosening due to vibrations caused by transfer or equipment moves. One-time use and repeated use types are available.	0	-	P.619~620	-	0	-	P.622~624	-
Compact (Short Nuts)		Usable with narrow pitch when multiple nuts are lined in the slots. (Approx. 40% shorter than the standard width)	0	-	P.621	P.621	0	-	P.624	P.624
Square Nuts		Sheet metal type: more economical than standard nuts.	0	0	-	P.621	-	-	-	-
Screw Integrated	1 1	Requires less time for screw tightening.	-	0	P.625	-	-	0	P.625	-
Long Nut		Workpieces such as Linear Guides are mountable with desired pitches.	0	0	P.626	-	0	0	P.626	-
Offset Nut (Other than 5 Series)		When connecting the extrusions at corners with Pre- Assembly Insertion Double Joint (refer to P611), the nut does not protrude from the extrusion.	-	0	P.621	-	-	-	-	-
Conductive Washers (Other than 5 Series)		Electrical conductivity between extrusions is achieved by combining with Toothed Washer (P.625).	-	0	P.625	-	-	-	-	-
	_									



Alun	Aluminum Extrusions and Applicable Screws to Mount Panes/Brackets (Size M - L Dim.)																		
Slot Width	Extrusion Square	Depth h	Applicable Nut		Panels/Brackets Thickness b (mm) to be mounted on extrusions														
			HNTT	0.8	1	1.2	1.5	2	3	4	4.5	5	6	8.2	9	10	12	14	
8	30	9	6-3	M3	-8	M3-10				M3-12			M3-15 I		M3-18	M3-20			
			6-4	M4-8		M4-10				M4-12			M4-15		M4-18	M4-20			
			6-5	M5-8		M5-10				M5-12			M5-15		M5-18	M5-20	M5-22		
			6-6	×		M6-10				M6-12				M6-15			M6-20	M6-22	

national states and there is no applicable screw. Use one size smaller tapped products.

